

EVOLUTE[™] absolute optical encoder with Panasonic serial communications



Incorporating industry-proven technology from the RESOLUTE[™] encoder series, EVOLUTE[™] is a true-absolute 50 µm scale period optical encoder with wide installation tolerances and high immunity to dirt.

Using a scale period of 50 μ m gives the EVOLUTE encoder system a generous 500 μ m rideheight tolerance and its single-track optics are optimised for contamination resistance. Data redundancy encoded into the robust scale minimises the risk of positional error while sophisticated error checking mechanisms ensure an error flag is always asserted when the position cannot be determined.

The EVOLUTE system provides absolute position with resolution options down to 50 nm. Advanced optical design and high-speed signal processing mean sub-divisional error (SDE) is as low as ± 150 nm with noise (jitter) below 10 nm RMS.

EVOLUTE encoders are mechanically identical to RESOLUTE encoders and are supplied with the RTLA50 scale that can be used, either in its self-adhesive form, RTLA50-S, or in the *FASTRACK*[™] scale carrier system.

- True absolute non-contact optical encoder system: no batteries required
- Wide set-up tolerances for quick and easy installation
- Integral set-up LED enables easy installation and provides diagnostics at a glance
- Enhanced immunity to dirt, scratches and light oils
- Resolution options of 50 nm, 100 nm and 500 nm
- 100 m/s maximum speed for all resolutions
- ±150 nm sub-divisional error for smooth velocity control
- Less than 10 nm RMS jitter for improved positional stability
- Built-in separate position-checking algorithm provides inherent safety
- Readhead is reversible for flexible mounting.
 Scale orientation defines count direction only
- Scale lengths up to 10.02 m
- Operates up to 80 °C
- Integral over-temperature
 alarm
- Compatible with:
- RTLA50-S self-adhesive tape scale
- RTLA50 with FASTRACK carrier

Optional Advanced
 Diagnostic Tool ADTa-100



Resolutions and scale lengths

 $\mathsf{EVOLUTE}$ with Panasonic serial comms is available with 50 nm, 100 nm, and 500 nm resolution options.

The maximum scale length is as described in the scale specifications below: i.e., it is not limited by absolute word length.

Contact your local Renishaw representative for details of other serial protocols.

| Resolution | Maximum reading speed (m/s) | | | |
|------------|--------------------------------|------------------------|--|--|
| | Panasonic A5 series | Panasonic A6 series | | |
| 50 nm | 20 | 100 | | |
| 100 nm | 40 | 100 | | |
| 500 nm | 100 | 100 | | |

Scale specifications

For more detailed scale information refer to the relevant scale data sheet.

| Description | RTLA50-S | Self-adhesive hardened stainless-steel tape scale for high performance motion control systems requiring easiest installation. Lengths up to 10.02 m |
|---|-----------------|---|
| | RTLA50/FASTRACK | Carrier-mounted hardened stainless-steel tape scale for high performance motion control systems requiring easier and faster scale installation and field replacement. |
| | | RTLA50 lengths up to 10.02 m |
| | | FASTRACK lengths up to 25 m |
| Accuracy (at 20 °C) | | ±10 μm/m |
| Coefficient of thermal expansion (at 20 °C) | | 10.1 ±0.2 μm/m/°C |
| | | |

General specifications

| • | | |
|--------------------------------------|---------------|--|
| Power supply | 5 V ±10% | 1.25 W maximum (250 mA @ 5V) |
| | | NOTE: Current consumption figures refer to terminated EVOLUTE systems. EVOLUTE encoder systems must be powered from a 5 Vdc supply complying with the requirements for SELV of standard IEC 60950-1 |
| | Ripple | 200 mVpp maximum @ frequency up to 500 kHz |
| Temperature | Storage | –20 °C to +80 °C |
| | Operating | 0 °C to +80 °C |
| Humidity | | 95% relative humidity (non-condensing) to EN 60068-2-78 |
| Sealing | | IP64 |
| Acceleration (readhead) | Operating | 500 m/s², 3 axes |
| Shock (readhead) | Non-operating | 1000 m/s², 6 ms, ½ sine, 3 axes |
| Maximum acceleration | | 2000 m/s ² |
| of scale with respect to readhead | | NOTE: This is the worst case figure that is correct for the slowest communications clock rates. For faster clock rates, the maximum acceleration of scale with respect to the readhead can be higher. For more details, contact your local Renishaw representative. |
| Vibration | Operating | 300 m/s², 55 Hz to 2000 Hz, 3 axes |
| Mass | Readhead | 18 g |
| | Cable | 32 g/m |
| Readhead cable | | 7 core, tinned and annealed copper, 28 AWG |
| | | Single-shielded, outside diameter 4.7 ±0.2 mm |
| | | Flex life > 40×10^6 cycles at 20 mm bend radius |
| | | UL recognised component 恥 |



Optional Advanced Diagnostic Tool ADTa-100



The EVOLUTE encoder system is compatible with the Advanced Diagnostic Tool ADTa-100* and ADT View software, which acquire detailed real-time data from the readhead to allow easy set-up, optimisation and in-field fault finding.

The intuitive software interface provides:

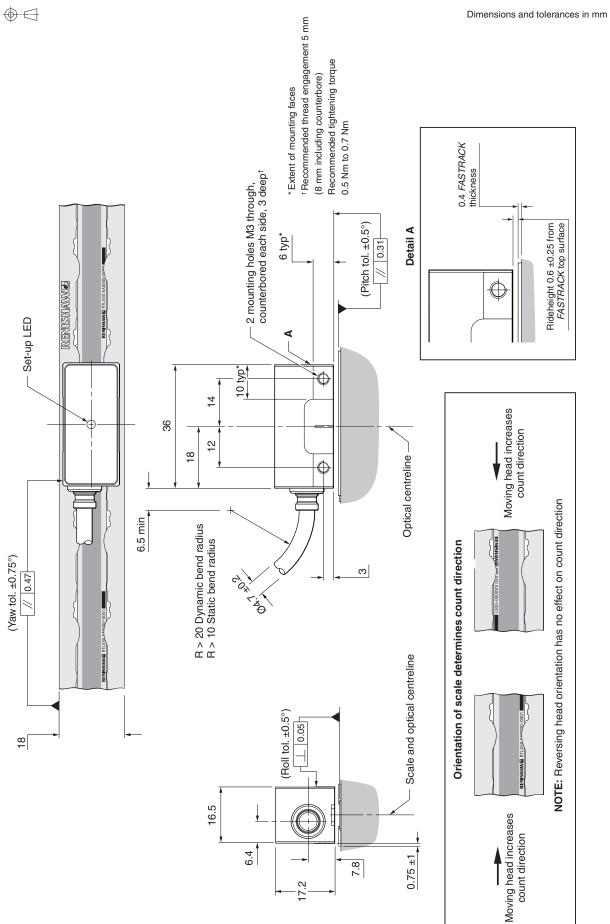
- Digital readout of encoder position and signal strength
- Graph of signal strength over the entire axis travel
- > Ability to set a new zero position for the encoder system
- System configuration information

*ADTa-100 compatible readheads are marked with the symbol ADT



EVOLUTE installation drawing (RTLA50 and FASTRACK)

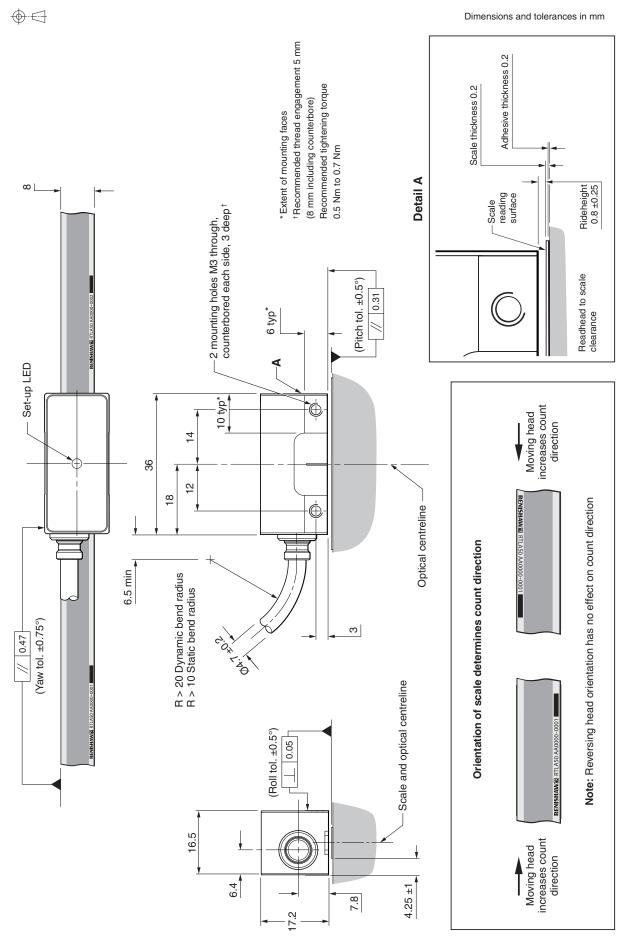
For further details, including side-exit version, refer to EVOLUTE RTLA50/FASTRACK installation guide (M-6183-9040)





EVOLUTE installation drawing (RTLA50-S)

For further details, including side-exit version, refer to EVOLUTE RTLA50-S installation guide (M-6183-9046)



Renishaw plc New Mills, Wotton-under-Edge, Gloucestershire GL12 8JR United Kingdom

T +44 (0)1453 524524 F +44 (0)1453 524901 E uk@renishaw.com www.renishaw.com

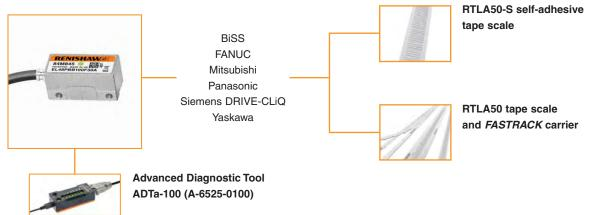


| EVOLUTE linear nomenclature | EL 48P BB 050 F 30 A |
|--|----------------------|
| Series E = EVOLUTE | |
| Scale form L = Linear | |
| Protocol 48P = Panasonic 48 bit | |
| Mechanical option B = Standard IP64 R = Side cable outlet IP64 | |
| Gain option B = RTLA50/RTLA50-S | |
| Resolution 050 = 50 nm 100 = 100 nm 500 = 500 nm | |
| Scale code option F = RTLA50/RTLA50-S | |
| Cable length 05 = 0.5 m 10 = 1.0 m 15 = 1.5 m 30 = 3.0 m | |
| Termination | |

A = 9-way D-type connector

For scale nomenclature see RTLA50 data sheet L-9517-9628.

EVOLUTE compatible products



For more information about ADTa-100 and the scale refer to the relevant data sheets and installation guides which can be downloaded from www.renishaw.com/opticalencoders

For worldwide contact details, visit www.renishaw.com/contact

RENISHAW HAS MADE CONSIDERABLE EFFORTS TO ENSURE THE CONTENT OF THIS DOCUMENT IS CORRECT AT THE DATE OF PUBLICATION BUT MAKES NO WARRANTIES OR REPRESENTATIONS REGARDING THE CONTENT. RENISHAW EXCLUDES LIABILITY, HOWSOEVER ARISING, FOR ANY INACCURACIES IN THIS DOCUMENT.

© 2015–2020 Renishaw plc. All rights reserved. Renishaw reserves the right to change specifications without notice. **RENISHAW** and the probe symbol used in the RENISHAW logo are registered trade marks of Renishaw plc in the United Kingdom and other countries. **apply innovation** and names and designations of other Renishaw products and technologies are trade marks of Renishaw plc or its subsidiaries. BISS[®] is a registered trademark of iC-Haus GmbH. All other brand names and product names used in this document are trade names, trade marks or registered trade marks of their respective owners.



Part no.: L-9517-9805-02-A Issued: 01.20



EVOLUTE[™] absolute optical encoder with Yaskawa serial communications



Incorporating industry-proven technology from the RESOLUTE[™] encoder series, EVOLUTE[™] is a true-absolute 50 µm scale period optical encoder with wide installation tolerances and high immunity to dirt.

Using a scale period of 50 μ m gives the EVOLUTE encoder system a generous 500 μ m rideheight tolerance and its single-track optics are optimised for contamination resistance. Data redundancy encoded into the robust scale minimises the risk of positional error while sophisticated error checking mechanisms ensure an error flag is always asserted when the position cannot be determined.

The EVOLUTE system provides absolute position with resolution options down to 50 nm. Advanced optical design and high-speed signal processing mean sub-divisional error (SDE) is as low as ± 150 nm with noise (jitter) below 10 nm RMS.

EVOLUTE encoders are mechanically identical to RESOLUTE encoders and are supplied with the RTLA50 scale that can be used, either in its self-adhesive form, RTLA50-S, or in the *FASTRACK*[™] scale carrier system.

- True absolute non-contact optical encoder system: no batteries required
- Wide set-up tolerances for quick and easy installation
- Integral set-up LED enables easy installation and provides diagnostics at a glance
- Enhanced immunity to dirt, scratches and light oils
- Resolution options of 50 nm, 100 nm and 500 nm
- 100 m/s maximum speed for all resolutions
- ±150 nm sub-divisional error for smooth velocity control
- Less than 10 nm RMS jitter for improved positional stability
- Built-in separate
 position-checking algorithm
 provides inherent safety
- Readhead is reversible for flexible mounting.
 Scale orientation defines count direction only
- Scale lengths up to 10.02 m
- Operates up to 80 °C
- Integral over-temperature
 alarm

Compatible with:

- RTLA50-S self-adhesive tape scale
- RTLA50 with FASTRACK carrier
- Optional Advanced
 Diagnostic Tool ADTa-100



Resolutions and scale lengths

EVOLUTE with Yaskawa serial comms is available with 50 nm, 100 nm, and 500 nm resolution options.

The maximum reading speed is 100 m/s.

The maximum scale length is as described in the scale specifications below: i.e., it is not limited by absolute word length. **Contact your local Renishaw representative for details of other serial protocols.**

Scale specifications

For more detailed scale information refer to the relevant scale data sheet.

| Description | RTLA50-S | Self-adhesive hardened stainless-steel tape scale for high performance motion control systems requiring easiest installation. Lengths up to 10.02 m |
|---|-------------------------|---|
| | RTLA50/ <i>FASTRACK</i> | Carrier-mounted hardened stainless-steel tape scale for high performance motion control systems requiring easier and faster scale installation and field replacement. |
| | | RTLA50 lengths up to 10.02 m |
| | | FASTRACK lengths up to 25 m |
| Accuracy (at 20 °C) | | ±10 μm/m |
| Coefficient of thermal expansion (at 20 °C) | | 10.1 ±0.2 μm/m/°C |

General specifications

| Power supply | 5 V ±10% | 1.25 W maximum (250 mA @ 5V) |
|--|---------------|--|
| | | NOTE: Current consumption figures refer to terminated EVOLUTE systems. EVOLUTE encoder systems must be powered from a 5 Vdc supply complying with the requirements for SELV of standard IEC 60950-1 |
| | Ripple | 200 mVpp maximum @ frequency up to 500 kHz |
| Temperature | Storage | –20 °C to +80 °C |
| | Operating | 0 °C to +80 °C |
| Humidity | | 95% relative humidity (non-condensing) to IEC 60068-2-78 |
| Sealing | | IP64 |
| Acceleration (readhead) | Operating | 500 m/s², 3 axes |
| Shock (readhead) | Non-operating | 1000 m/s², 6 ms, ½ sine, 3 axes |
| Maximum acceleration of scale with respect to readhead | | 2000 m/s ² |
| | | NOTE: This is the worst case figure that is correct for the slowest communications clock rates. For faster clock rates, the maximum acceleration of scale with respect to the readhead can be higher. For more details, contact your local Renishaw representative. |
| Vibration | Operating | 300 m/s², 55 Hz to 2000 Hz, 3 axes |
| Mass | Readhead | 18 g |
| | Cable | 32 g/m |
| Readhead cable | | 7 core, tinned and annealed copper, 28 AWG |
| | | Single-shielded, outside diameter 4.7 ±0.2 mm |
| | | Flex life > 40×10^6 cycles at 20 mm bend radius |
| | | UL recognised component 🔊 |
| | | |



Optional Advanced Diagnostic Tool ADTa-100



The EVOLUTE encoder system is compatible with the Advanced Diagnostic Tool ADTa-100* and ADT View software, which acquire detailed real-time data from the readhead to allow easy set-up, optimisation and in-field fault finding.

The intuitive software interface provides:

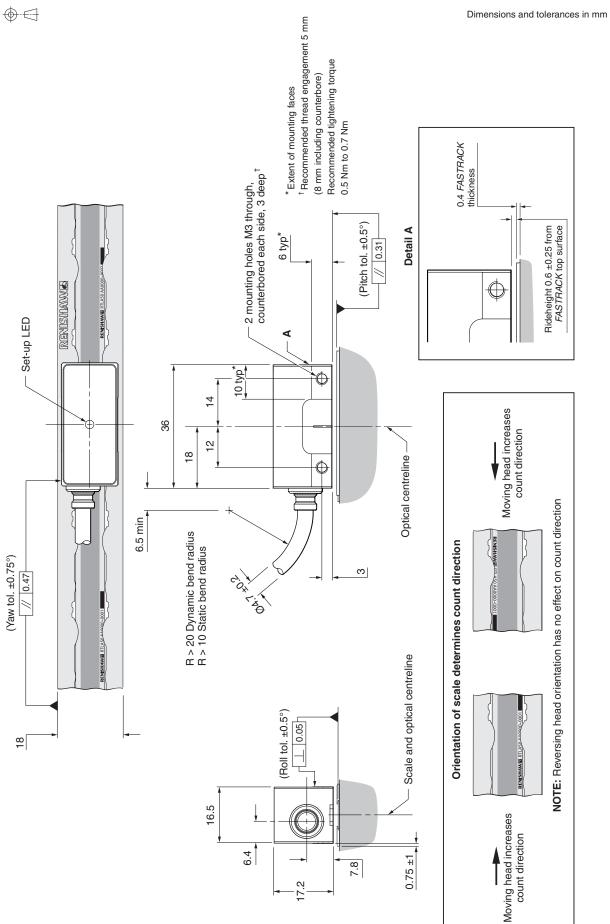
- Digital readout of encoder position and signal strength
- Graph of signal strength over the entire axis travel
- Ability to set a new zero position for the encoder system
- System configuration information

*ADTa-100 compatible readheads are marked with the symbol ADT



EVOLUTE installation drawing (RTLA50 and FASTRACK)

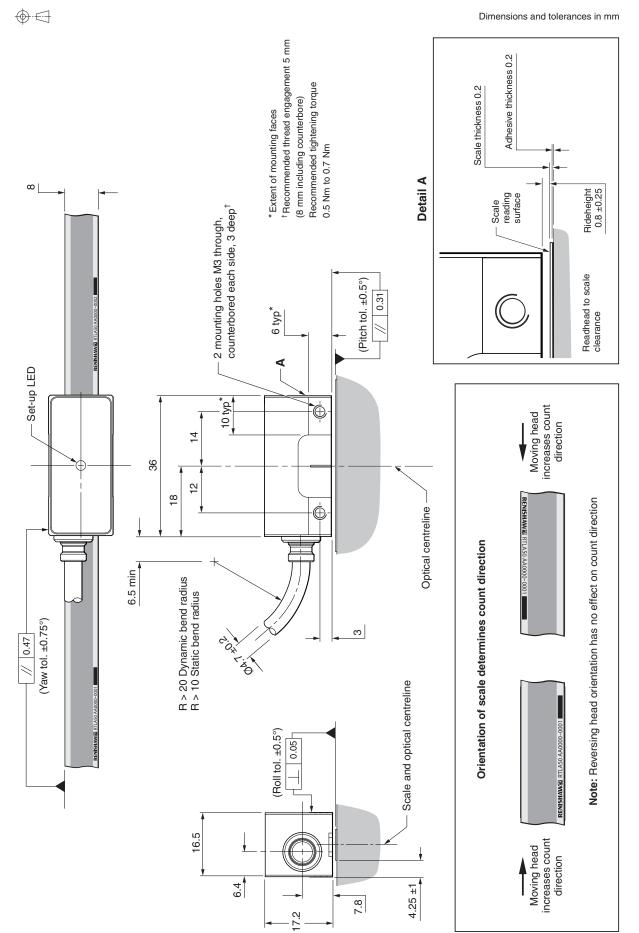
For further details, including side-exit version, refer to EVOLUTE RTLA50/FASTRACK installation guide (M-6183-9040)





EVOLUTE installation drawing (RTLA50-S)

For further details, including side-exit version, refer to EVOLUTE RTLA50-S installation guide (M-6183-9046)



Renishaw plc New Mills, Wotton-under-Edge, Gloucestershire GL12 8JR United Kingdom

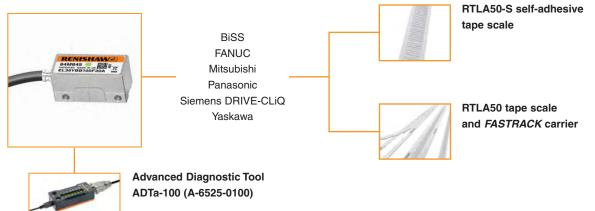
т +44 (0)1453 524524 F +44 (0)1453 524901 E uk@renishaw.com www.renishaw.com



| EVOLUTE linear nomenclature | EL | 36 | Y | вв | 05 | 50 F | = 3 | 0 / | 4 |
|-----------------------------|----|----|---|----|----|------|-----|-----|---|
| Series | | | | | | | | | Γ |
| E = EVOLUTE | | | | | | | | | |
| Scale form | | | | | | | | | |
| L = Linear | | | | | | | | | |
| Protocol | | | | | | | | | |
| 36Y = Yaskawa 36 bit | | | | | | | | | |
| Mechanical option | | | | ┛┃ | | | | | |
| B = Standard IP64 | | | | | | | | | L |
| R = Side cable outlet IP64 | | | | | | | | | |
| Gain option ————— | | | | | | | | | |
| B = RTLA50/RTLA50-S | | | | | | | | | |
| Resolution | | | | | | | | | |
| 050 = 50 nm | | | | | | | | | L |
| 100 = 100 nm | | | | | | | | | L |
| 500 = 500 nm | | | | | | | | | |
| Scale code option | | | | | | | | | |
| F = RTLA50/RTLA50-S | | | | | | | | | |
| Cable length | | | | | | | | | |
| 05 = 0.5 m | | | | | | | | | L |
| 10 = 1.0 m | | | | | | | | | L |
| 15 = 1.5 m | | | | | | | | | L |
| 30 = 3.0 m | | | | | | | | | |
| Termination | | | | | | | | | |
| A = 9-way D-type connector | | | | | | | | | |

For scale nomenclature see RTLA50 data sheet L-9517-9628.

EVOLUTE compatible products



For more information about ADTa-100 and the scale refer to the relevant data sheets and installation guides which can be downloaded from www.renishaw.com/opticalencoders

For worldwide contact details, visit www.renishaw.com/contact

RENISHAW HAS MADE CONSIDERABLE EFFORTS TO ENSURE THE CONTENT OF THIS DOCUMENT IS CORRECT AT THE DATE OF PUBLICATION BUT MAKES NO WARRANTIES OR REPRESENTATIONS REGARDING THE CONTENT. RENISHAW EXCLUDES LIABILITY, HOWSOEVER ARISING, FOR ANY INACCURACIES IN THIS DOCUMENT.

© 2015-2020 Renishaw plc. All rights reserved.

© 2015–2020 Renishaw pic. All rights reserved. Renishaw reserves the right to change specifications without notice. **RENISHAW** and the probe symbol used in the RENISHAW logo are registered trade marks of Renishaw pic in the United Kingdom and other countries. **apply innovation** and names and designations of other Renishaw products and technologies are trade marks of Renishaw pic or its subsidiaries. BISS[®] is a registered trade mark of iC-Haus GmbH. All other brand names and product names used in this document are trade names, trade marks or registered trade marks of their respective owners.



Part no.: L-9517-9641-02-A Issued: 01.2020



EVOLUTE[™] absolute optical encoder with Mitsubishi serial communications



Incorporating industry-proven technology from the RESOLUTE[™] encoder series, EVOLUTE[™] is a true-absolute 50 µm scale period optical encoder with wide installation tolerances and high immunity to dirt.

Using a scale period of 50 μ m gives the EVOLUTE encoder system a generous 500 μ m rideheight tolerance and its single-track optics are optimised for contamination resistance. Data redundancy encoded into the robust scale minimises the risk of positional error while sophisticated error checking mechanisms ensure an error flag is always asserted when the position cannot be determined.

The EVOLUTE system provides absolute position with resolution options down to 50 nm. Advanced optical design and high-speed signal processing mean sub-divisional error (SDE) is as low as ± 150 nm with noise (jitter) below 10 nm RMS.

EVOLUTE encoders are mechanically identical to RESOLUTE encoders and are supplied with the RTLA50 scale that can be used, either in its self-adhesive form, RTLA50-S, or in the *FASTRACK*TM scale carrier system.

- True absolute non-contact optical encoder system: no batteries required
- Wide set-up tolerances for quick and easy installation
- Integral set-up LED enables easy installation and provides diagnostics at a glance
- Enhanced immunity to dirt, scratches and light oils
- Resolution options of 50 nm, 100 nm and 500 nm
- 100 m/s maximum speed for all resolutions
- ±150 nm sub-divisional error for smooth velocity control
- Less than 10 nm RMS jitter for improved positional stability
- Built-in separate
 position-checking algorithm
 provides inherent safety
- Readhead is reversible for flexible mounting.
 Scale orientation defines count direction only
- Scale lengths up to 10.02 m
- Operates up to 80 °C
- Integral over-temperature
 alarm

Compatible with:

- RTLA50-S self-adhesive tape scale
- RTLA50 with FASTRACK carrier
- Optional Advanced
 Diagnostic Tool ADTa-100



Resolutions and scale lengths

EVOLUTE with Mitsubishi serial comms is available with 50 nm, 100 nm, and 500 nm resolution options.

The maximum reading speed is 100 m/s.

The maximum scale length is as described in the scale specifications below: i.e., it is not limited by absolute word length. Contact your local Renishaw representative for details of other serial protocols.

Scale specifications

For more detailed scale information refer to the relevant scale data sheet.

| Description | RTLA50-S | Self-adhesive hardened stainless-steel tape scale for high performance motion control systems requiring easiest installation. Lengths up to 10.02 m |
|---|-------------------------|---|
| | RTLA50/ <i>FASTRACK</i> | Carrier-mounted hardened stainless-steel tape scale for high performance motion control systems requiring easier and faster scale installation and field replacement. |
| | | RTLA50 lengths up to 10.02 m |
| | | FASTRACK lengths up to 25 m |
| Accuracy (at 20 °C) | | ±10 μm/m |
| Coefficient of thermal expansion (at 20 °C) | | 10.1 ±0.2 μm/m/°C |

General specifications

| Power supply | 5 V ±10% | 1.25 W maximum (250 mA @ 5V) |
|--------------------------------------|---------------|--|
| | | NOTE: Current consumption figures refer to terminated EVOLUTE systems. EVOLUTE encoder systems must be powered from a 5 Vdc supply complying with the requirements for SELV of standard IEC 60950-1 |
| | Ripple | 200 mVpp maximum @ frequency up to 500 kHz |
| Temperature | Storage | –20 °C to +80 °C |
| | Operating | 0 °C to +80 °C |
| Humidity | | 95% relative humidity (non-condensing) to IEC 60068-2-78 |
| Sealing | | IP64 |
| Acceleration (readhead) | Operating | 500 m/s², 3 axes |
| Shock (readhead) | Non-operating | 1000 m/s², 6 ms, ½ sine, 3 axes |
| Maximum acceleration | | 2000 m/s ² |
| of scale with respect to readhead | | NOTE: This is the worst case figure that is correct for the slowest communications clock rates. For faster clock rates, the maximum acceleration of scale with respect to the readhead can be higher. For more details, contact your local Renishaw representative. |
| Vibration | Operating | 300 m/s², 55 Hz to 2000 Hz, 3 axes |
| Mass | Readhead | 18 g |
| | Cable | 32 g/m |
| Readhead cable | | 7 core, tinned and annealed copper, 28 AWG |
| | | Single-shielded, outside diameter 4.7 ±0.2 mm |
| | | Flex life > 40×10^6 cycles at 20 mm bend radius |
| | | UL recognised component 🔊 |
| | | |



Optional Advanced Diagnostic Tool ADTa-100



The EVOLUTE encoder system is compatible with the Advanced Diagnostic Tool ADTa-100* and ADT View software, which acquire detailed real-time data from the readhead to allow easy set-up, optimisation and in-field fault finding.

The intuitive software interface provides:

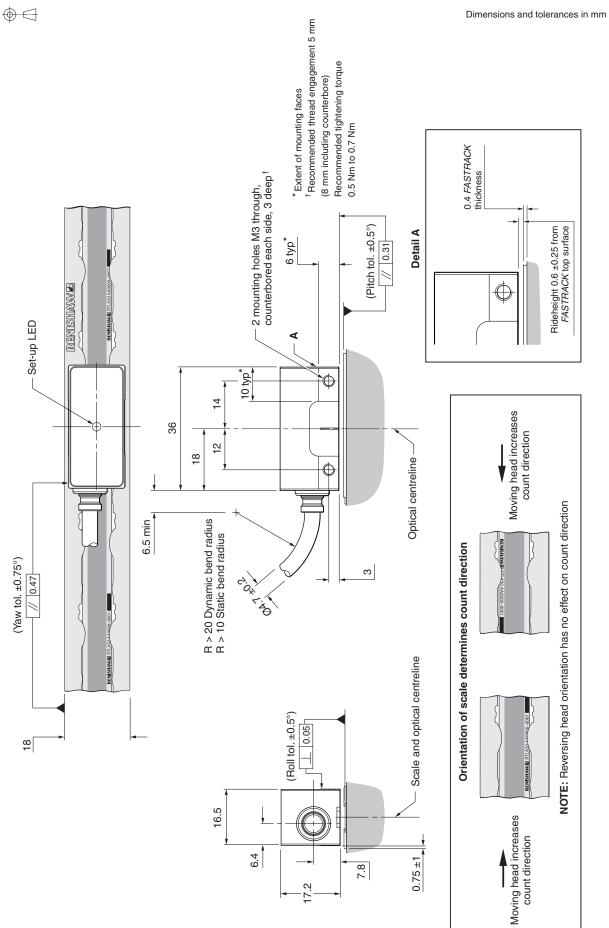
- Digital readout of encoder position and signal strength
- Graph of signal strength over the entire axis travel
- Ability to set a new zero position for the encoder system
- System configuration information

*ADTa-100 compatible readheads are marked with the symbol ADT



EVOLUTE installation drawing (RTLA50 and FASTRACK)

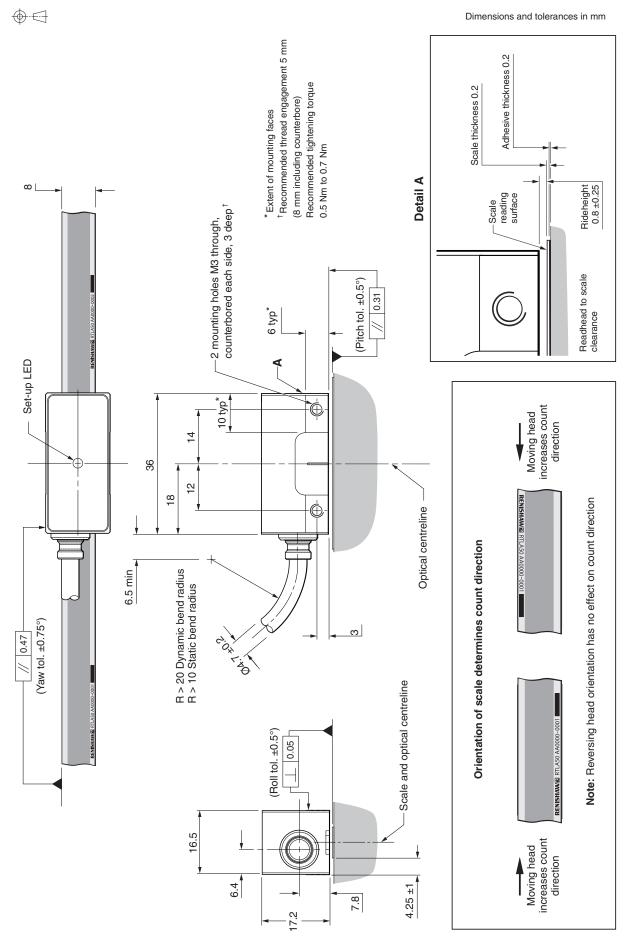
For further details, including side-exit version, refer to EVOLUTE RTLA50/FASTRACK installation guide (M-6183-9040)





EVOLUTE installation drawing (RTLA50-S)

For further details, including side-exit version, refer to EVOLUTE RTLA50-S installation guide (M-6183-9046)



Renishaw plc New Mills, Wotton-under-Edge, Gloucestershire GL12 8JR United Kingdom

T +44 (0)1453 524524 F +44 (0)1453 524901 E uk@renishaw.com

www.renishaw.com



EL 40M BB 050 F 30 A

EVOLUTE linear nomenclature

| | | | • • • | |
|---|------|---|-----------|--|
| | | | | |
| Series | | | | |
| E = EVOLUTE | | | | |
| Scale form | | | | |
| L = Linear | | | | |
| Protocol | | | | |
| 40M = Mitsubishi 40 bit 2 wire* | | | | |
| | | | | |
| Mechanical option B = Standard IP64 | | | | |
| B = Standard (P64) R = Side cable outlet (P64) | | | | |
| | | | | |
| Gain option | | - | | |
| B = RTLA50/RTLA50-S | | | | |
| Resolution | | | | |
| 050 = 50 nm | | | | |
| 100 = 100 nm | | | | |
| 500 = 500 nm | | | | |
| Scale code option | | | | |
| F = RTLA50/RTLA50-S | | | | |
| Cable length | | | | |
| 05 = 0.5 m | | | | |
| 10 = 1.0 m | | | | |
| 15 = 1.5 m | | | | |
| 30 = 3.0 m | | | | |
| Termination | | | | |
| | | | | |

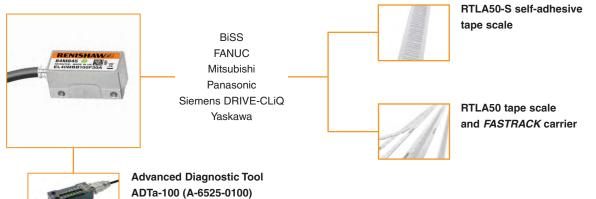
A = 9 way D-type connector

For scale nomenclature see RTLA50 data sheet L-9517-9628.

*2 wire: MR-J4 series/MR-J5 series

NOTE: For more information about Mitsubishi drives, contact Mitsubishi.

EVOLUTE compatible products



For more information about ADTa-100 and the scale refer to the relevant data sheets and installation guides which can be downloaded from www.renishaw.com/opticalencoders

For worldwide contact details, visit www.renishaw.com/contact

RENISHAW HAS MADE CONSIDERABLE EFFORTS TO ENSURE THE CONTENT OF THIS DOCUMENT IS CORRECT AT THE DATE OF PUBLICATION BUT MAKES NO WARRANTIES OR REPRESENTATIONS REGARDING THE CONTENT. RENISHAW EXCLUDES LIABILITY, HOWSOEVER ARISING, FOR ANY INACCURACIES IN THIS DOCUMENT.

© 2015–2020 Renishaw plc. All rights reserved. Renishaw reserves the right to change specifications without notice. **RENISHAW** and the probe symbol used in the RENISHAW logo are registered trade marks of Renishaw plc in the United Kingdom and other countries. **apply innovation** and names and designations of other Renishaw products and technologies are trade marks of Renishaw plc or its subsidiaries. BISS[®] is a registered trade mark of IC-Haus GmbH.

All other brand names and product names used in this document are trade names, trade marks or registered trade marks of their respective owners.



Part no.: L-9517-9622-02-A Issued: 01.2020



EVOLUTE[™] absolute optical encoder with BiSS serial communications



Incorporating industry-proven technology from the RESOLUTE[™] encoder series, EVOLUTE[™] is a true-absolute 50 µm scale period optical encoder with wide installation tolerances and high immunity to dirt.

Using a scale period of 50 μ m gives the EVOLUTE encoder system a generous 500 μ m rideheight tolerance and its single-track optics are optimised for contamination resistance. Data redundancy encoded into the robust scale minimises the risk of positional error while sophisticated error checking mechanisms ensure an error flag is always asserted when the position cannot be determined.

The EVOLUTE system provides absolute position with resolution options down to 50 nm. Advanced optical design and high-speed signal processing mean sub-divisional error (SDE) is as low as ± 150 nm with noise (jitter) below 10 nm RMS.

EVOLUTE encoders are mechanically identical to RESOLUTE encoders and are supplied with the RTLA50 scale that can be used, either in its self-adhesive form, RTLA50-S, or in the *FASTRACK*[™] scale carrier system.

- True absolute non-contact optical encoder system: no batteries required
- Wide set-up tolerances for quick and easy installation
- Integral set-up LED enables easy installation and provides diagnostics at a glance
- Enhanced immunity to dirt, scratches and light oils
- Resolution options of 50 nm, 100 nm and 500 nm
- 100 m/s maximum speed for all resolutions
- ±150 nm sub-divisional error for smooth velocity control
- Less than 10 nm RMS jitter for improved positional stability
- Built-in separate position-checking algorithm provides inherent safety
- Readhead is reversible for flexible mounting. Scale orientation defines count direction only
- Scale lengths up to 10.02 m
- Operates up to 80 °C
- Integral over-temperature
 alarm

Compatible with:

- RTLA50-S self-adhesive tape scale
- RTLA50 with FASTRACK carrier
- Optional Advanced
 Diagnostic Tool ADTa-100





Resolutions and scale lengths

The maximum scale length is determined by the readhead resolution and the number of position bits in the serial word. For EVOLUTE BiSS readheads with fine resolution and short word length, the maximum scale length will be limited accordingly. Conversely, coarser resolutions or longer word lengths enable the use of longer scale lengths.

Contact your local Renishaw representative for details of other serial protocols.

| Resolution | 50 nm | 100 nm | 500 nm |
|--|---------|---------|---------|
| Maximum scale length (L) with 36 bit position word | 10.02 m | 10.02 m | 10.02 m |
| Maximum scale length (L) with 32 bit position word | 10.02 m | 10.02 m | 10.02 m |
| Maximum scale length (L) with 26 bit position word | 3.35 m | 6.7 m | 10.02 m |
| Maximum reading speed | 100 m/s | 100 m/s | 100 m/s |

Scale specifications

For more detailed scale information refer to the relevant scale data sheet.

| Description | RTLA50-S | Self-adhesive hardened stainless steel tape scale for high performance motion control systems requiring easiest installation. Lengths up to 10.02 m |
|---|-----------------|---|
| | RTLA50/FASTRACK | Carrier-mounted hardened stainless steel tape scale for high performance motion control systems requiring easier and faster scale installation and field replacement. |
| | | RTLA50 lengths up to 10.02 m |
| | | FASTRACK lengths up to 25 m |
| Accuracy (at 20 °C) | | ±10 μm/m |
| Coefficient of thermal expansion (at 20 °C) | | 10.1 ±0.2 μm/m/°C |
| | | |

General specifications

| Power supply | 5 V ±10% | 1.25 W maximum (250 mA @ 5V) |
|--------------------------------------|---------------|--|
| | | NOTE: Current consumption figures refer to terminated EVOLUTE systems. EVOLUTE encoder systems must be powered from a 5 Vdc supply complying with the requirements for SELV of standard IEC 60950-1 |
| | Ripple | 200 mVpp maximum @ frequency up to 500 kHz |
| Temperature | Storage | –20 °C to +80 °C |
| | Operating | 0 °C to +80 °C |
| Humidity | | 95% relative humidity (non-condensing) to IEC 60068-2-78 |
| Sealing | | IP64 |
| Acceleration (readhead) | Operating | 500 m/s², 3 axes |
| Shock (readhead) | Non-operating | 1000 m/s², 6 ms, ½ sine, 3 axes |
| Maximum acceleration | | 2000 m/s ² |
| of scale with respect to readhead | | NOTE: This is the worst case figure that is correct for the slowest communications clock rates. For faster clock rates, the maximum acceleration of scale with respect to the readhead can be higher. For more details, contact your local Renishaw representative. |
| Vibration | Operating | 300 m/s², 55 Hz to 2000 Hz, 3 axes |
| Mass | Readhead | 18 g |
| | Cable | 32 g/m |
| Readhead cable | | 7 core, tinned and annealed copper, 28 AWG |
| | | Single-shielded, outside diameter 4.7 ±0.2 mm |
| | | Flex life >40 \times 10 ⁶ cycles at 20 mm bend radius |
| | | UL recognised component 🔊 |



Optional Advanced Diagnostic Tool ADTa-100



The EVOLUTE encoder system is compatible with the Advanced Diagnostic Tool ADTa-100* and ADT View software, which acquire detailed real-time data from the readhead to allow easy set-up, optimisation and in-field fault finding.

The intuitive software interface provides:

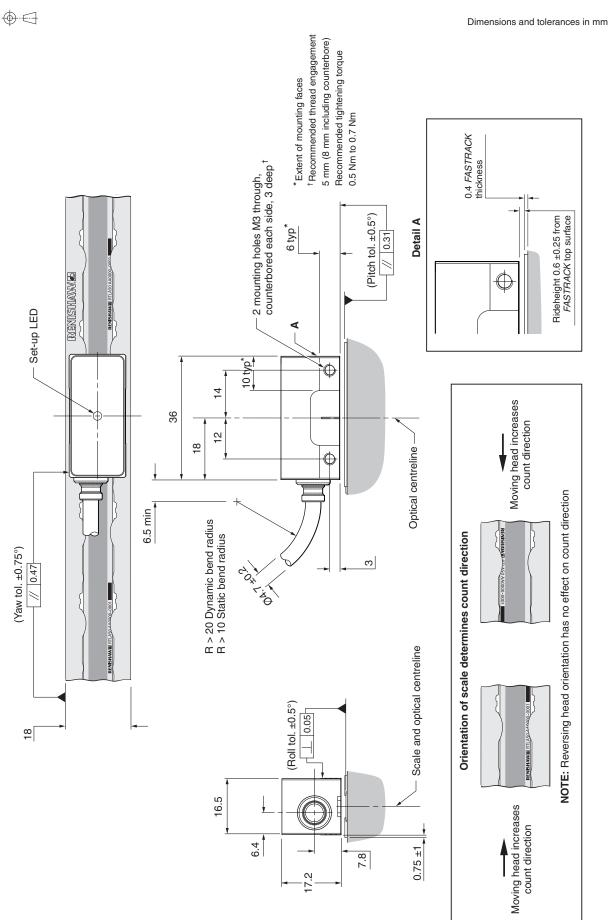
- Digital readout of encoder position and signal strength
- Graph of signal strength over the entire axis travel
- Ability to set a new zero position for the encoder system
- System configuration information

*ADTa-100 compatible readheads are marked with the symbol AUT



EVOLUTE installation drawing (RTLA50 and FASTRACK)

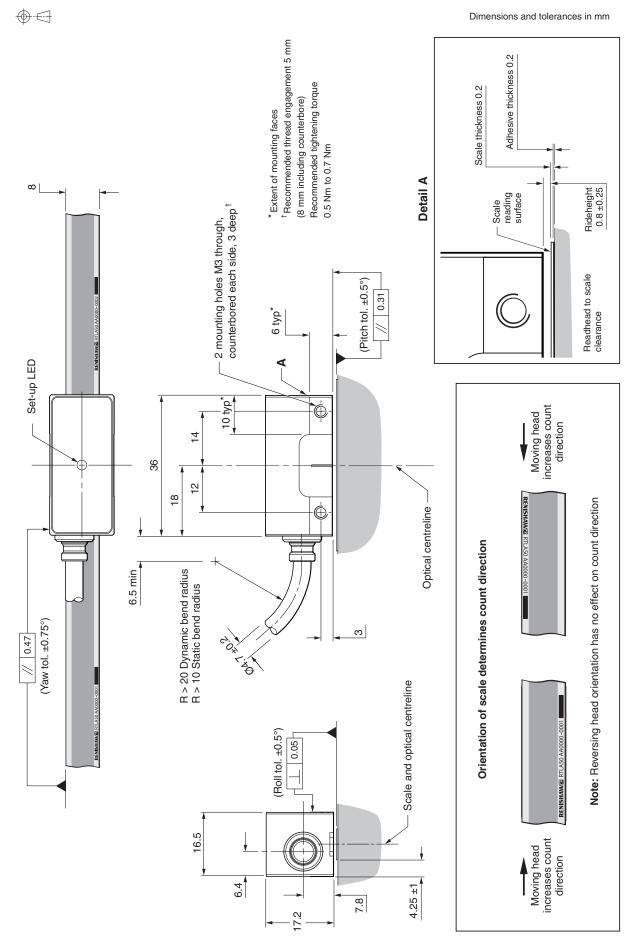
For further details, including side-exit version, refer to EVOLUTE RTLA50/FASTRACK installation guide (M-96183-9040)





EVOLUTE installation drawing (RTLA50-S)

For further details, including side-exit version, refer to EVOLUTE RTLA50-S installation guide (M-6183-9046)



Renishaw plc New Mills, Wotton-under-Edge, Gloucestershire GL12 8JR United Kingdom

T +44 (0)1453 524524 F +44 (0)1453 524901 E uk@renishaw.com www.renishaw.com

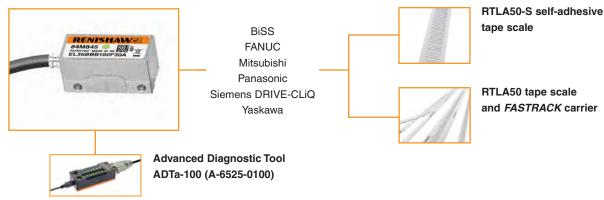


| EVOLUTE linear nomenclature | EL 32B BB 050 F 30 A |
|---|----------------------|
| Series E = EVOLUTE | |
| Scale form L = Linear | |
| Protocol 26B = BiSS 26 bit 32B = BiSS 32 bit 36B = BiSS 36 bit | |
| Mechanical option B = Standard IP64 R = Side cable outlet IP64 | |
| Gain option B = RTLA50/RTLA50-S | |
| Resolution 050 = 50 nm 100 = 100 nm 500 = 500 nm | |
| Scale code option F = RTLA50/RTLA50-S | |
| Cable length 05 = 0.5 m 10 = 1.0 m 15 = 1.5 m 30 = 3.0 m | |
| Termination A = 9 way D-type connector | |

A = 9 way D-type connector

For scale nomenclature see RTLA50 absolute linear encoder scale system for EVOLUTE™ data sheet (Renishaw part no. L-9517-9628).

EVOLUTE compatible products



For more information about ADTa-100 and the scale refer to the relevant data sheets and installation guides which can be downloaded from www.renishaw.com/evolutedownloads

For worldwide contact details, visit www.renishaw.com/contact

Renishaw plc. Registered in England and Wales. Company no: 1106260. Registered office: New Mills, Wotton-under-Edge, Gloucestershire, GL12 8JR, UK.

© 2015-2020 Renishaw plc. All rights reserved.

This document may not be copied or reproduced in whole or in part, or transferred to any other media or language by any means, without the prior written permission of Renishaw. RENISHAW® and the probe symbol are registered trade marks of Renishaw plc. Renishaw product names, designations and the mark 'apply innovation'

are trade marks of Renishaw plc or its subsidiaries

BiSS® is a registered trade mark of iC-Haus GmbH. Other brand, product or company names are trade marks of their respective owners WHILE CONSIDERABLE EFFORT WAS MADE TO VERIFY THE ACCURACY OF THIS DOCUMENT AT PUBLICATION, ALL WARRANTIES, CONDITIONS, REPRESENTATIONS AND LIABILITY, HOWSOEVER ARISING, ARE EXCLUDED TO THE EXTENT PERMITTED BY LAW. RENISHAW RESERVES THE RIGHT TO MAKE CHANGES TO THIS DOCUMENT AND TO THE EQUIPMENT, AND/OR SOFTWARE AND THE SPECIFICATION DESCRIBED HEREIN WITHOUT OBLIGATION TO PROVIDE NOTICE OF SUCH CHANGES.



L-9517-9659-02

Part no.: L-9517-9659-02-B Issued: 07.2020



BiSS® C-mode (unidirectional) for EVOLUTE[™] encoders

For a full description of *BiSS* C-mode (unidirectional), please refer to *BiSS® C-mode (unidirectional) protocol description* data sheet (Renishaw part no. L-9709-9001). More information on *BiSS* protocols is available on the *BiSS* website: www.biss-interface.com

About EVOLUTE encoders

Renishaw EVOLUTE BiSS encoders use the C-mode (unidirectional) BiSS serial protocol.

• Linear encoders are available with a range of different resolutions (and maximum measuring lengths) as specified on the product data sheet.

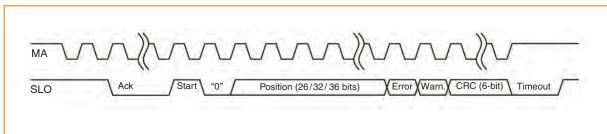
Description of the BiSS interface

BiSS C-mode (unidirectional) is a fast synchronous serial interface for acquiring position data from an encoder. It is a master-slave interface. The master controls the timing of position acquisition and the data transmission speed, and the encoder is the slave. The interface consists of two unidirectional differential pairs of lines:

- "MA" transmits position acquisition requests and timing information (clock) from master to encoder
- "SLO" transfers position data from encoder to master, synchronised to MA.

The diagram below shows the data transmitted.

Data format



A typical request cycle proceeds as follows:

- 1. When idle, the master holds MA high. The encoder indicates it is ready by holding SLO high.
- 2. The master requests position acquisition by starting to transmit clock pulses on MA.
- 3. The encoder responds by setting SLO low on the second rising edge on MA.
- 4. After the "Ack" period is complete, the encoder transmits data to the master synchronised with the clock as shown in the diagrams above.
- 5. When all data has been transferred, the master stops the clock and sets MA high.
- 6. If the encoder is not yet ready for the next request cycle, it sets SLO low (the Timeout period).
- 7. When the encoder is ready for the next request cycle, it indicates this to the master by setting SLO high.



Description of data

Ack

This is the period during which the readhead calculates the absolute position. See the timing information table below.

• Start and "0" (1 bit each)

The encoder transmits the start bit to signal to the master that it is starting to transmit data. The start bit is always high and the "0" bit is always low.

• Position (26, 32 or 36 bits)

The absolute position data is in binary format and sent MSB first [Lower resolutions may be achieved by ignoring the least significant bit(s) of the position data].

Error (1 bit)

The error bit is active low: "1" indicates that the transmitted position information has been verified by the readhead's internal safety checking algorithm and is correct; "0" indicates that the internal check has failed and the position information should not be trusted. The error bit is also set to "0" if the temperature exceeds the maximum specified for the product. Note that the operating temperature limits of EVOLUTE systems are specified in the product datasheets.

Warning (1 bit)

The warning bit is active low: "0" indicates that the encoder scale (and/or reading window) should be cleaned. Note that the warning bit is not an indication of the trustworthiness of the position data. Only the error bit should be used for this purpose.

CRC for position data (6 bit)

The CRC polynomial for position, error and warning data is: $x^6 + x^1 + x^0$. It is transmitted MSB first and inverted. The start bit and "0" bit are omitted from the CRC calculation.

Timeout

EVOLUTE encoders are capable of acquiring a new position reading every 31.25 μ s (a maximum request cycle rate of 32 kHz). Therefore 31.25 μ s must elapse between the start of one request cycle and the start of the next. Nominal timeout is 1.5 x MA clock period.

However, it is possible for data transmission to be complete before 31.25 µs have elapsed. In this case, the encoder signals this to the master by holding the SLO line low until 31.25 µs have elapsed. This extends the timeout period.

Resetting the encoder

The master may reset the encoder at any time during a request cycle by stopping the clock and setting MA high. MA must be held high for the remaining duration of the full request cycle, including timeout period if applicable. Note that SLO may be high or low during resetting (typically depending on the state of the last bit transmitted).

Renishaw plc

New Mills, Wotton-under-Edge, Gloucestershire, GL12 8JR, United Kingdom

T +44 (0)1453 524524 F +44 (0)1453 524901 E uk@renishaw.com www.renishaw.com



Line delay compensation

Signals travelling between master and encoder experience a time delay due to the cable length and signal propagation delays within the master and encoder. The time delay has no effect at low clock speeds (where the time delay is much shorter than the clock period). However, for high clock speeds, it is necessary for the master to implement line delay compensation. The master determines the round-trip time delay by measuring the time between transmitting the second rising edge on MA and receiving the falling edge of "Ack" on SLO.

| | Maximum c | able length |
|----------------|---------------------------------|------------------------------|
| MA clock speed | Without line delay compensation | With line delay compensation |
| 250 kHz | 95 m | 100 |
| 1 MHz | 20 m | 100 |
| 2 MHz | 8 m | 100 |
| 5 MHz | 0.5 m | 100 |
| 10 MHz | - | 50 |

NOTES:

- 1. All figures relate to installations using EVOLUTE readheads with original Renishaw cable up to 10 m in length, with the remainder cable length consisting of Renishaw 14-core extension cable (A-9531-0238).
- 2. Care should be taken to ensure supply voltage is maintained within 5 V ±10% at the readhead connector.

For extension cable lengths greater than 50 m, it is recommended that the spare 8 x 26 awg cores are also used for power supply and the EVOLUTE readhead cable should be limited to 5 m to minimise voltage drop.

3. This table makes no allowance for propagation delays within the master.

| | Min | Typical | Мах | Units | NOTES |
|--------------------------------|-------|---------|-------|-------|--|
| Ack time | - | - | 20 | μs | Note that Ack period always ends on a rising edge of MA. Therefore at low MA clock frequencies, the Ack time may exceed 20 μs |
| MA clock frequency | 0.25 | - | 10 | MHz | Within any one request cycle, the MA clock frequency must be constant. The duty cycle should be 1:1 |
| Request cycle rate | - | - | 32 | kHz | Note that 32 kHz is not achievable for all MA clock frequencies (because data transmission takes too long). |
| Sampling moment | 3.225 | 3.250 | 3.275 | μs | Timed from the first rising edge on MA |
| EVOLUTE internal line delay | - | - | 42.5 | ns | This is the internal propagation delay (MA-SLO) within EVOLUTE encoders. |
| Line delay due to cable length | - | 10 | - | ns/m | This is the round-trip delay experienced by signals travelling through EVOLUTE cable (i.e. from master to encoder and back to master again). |

Timing information

For worldwide contact details, please visit our main website at www.renishaw.com/contact

RENISHAW HAS MADE CONSIDERABLE EFFORTS TO ENSURE THE CONTENT OF THIS DOCUMENT IS CORRECT AT THE DATE OF PUBLICATION BUT MAKES NO WARRANTIES OR REPRESENTATIONS REGARDING THE CONTENT. RENISHAW EXCLUDES LIABILITY, HOWSOEVER ARISING, FOR ANY INACCURACIES IN THIS DOCUMENT.

© 2015-2021 Renishaw plc. All rights reserved.

Renishaw reserves the right to change specifications without notice. **RENISHAW** and the probe symbol used in the RENISHAW logo are registered trade marks of Renishaw plc in the United Kingdom and other countries. apply innovation and names and designations of other Renishaw products and technologies are trade marks of Renishaw plc or its subsidiaries.

BISS® is a registered trademark of iC-Haus GmbH. Parts of this document are copyright © 2009 iC-Haus GmbH All other brand names and product names used in this document are trade names, trade marks or registered trade marks of their respective owners



L-9517-9665-01 Part no.: L-9517-9665-01-B Issued: 02.2021



EVOLUTE[™] absolute optical encoder with FANUC serial communications



Incorporating industry-proven technology from the RESOLUTE[™] encoder series, EVOLUTE[™] is a true absolute 50 µm scale period optical encoder with wide installation tolerances and high immunity to dirt.

Using a scale period of 50 μ m gives the EVOLUTE encoder system a generous 500 μ m rideheight tolerance and its single-track optics are optimised for contamination resistance. Data redundancy encoded into the robust scale minimises the risk of positional error while sophisticated error checking mechanisms ensure an error flag is always asserted when the position cannot be determined.

The EVOLUTE system provides absolute position with resolution options down to 50 nm. Advanced optical design and high-speed signal processing mean sub-divisional error (SDE) is as low as ± 150 nm with noise (jitter) below 10 nm RMS.

EVOLUTE encoders are mechanically identical to RESOLUTE encoders and are supplied with the RTLA50 scale that can be used, either in its self-adhesive form, RTLA50-S, or in the *FASTRACK*[™] scale carrier system.

- True absolute non-contact optical encoder system: no batteries required
- Wide set-up tolerances for quick and easy installation
- Integral set-up LED enables easy installation and provides diagnostics at a glance
- Enhanced immunity to dirt, scratches and light oils
- Resolution options of 50 nm, 100 nm and 500 nm
- 100 m/s maximum speed for all resolutions
- ±150 nm sub-divisional error for smooth velocity control
- Less than 10 nm RMS jitter for improved positional stability
- Built-in separate position-checking algorithm provides inherent safety
- Readhead is reversible for flexible mounting.
 Scale orientation defines count direction only
- Scale lengths up to 10.02 m
- Operates up to 80 °C
- Integral over-temperature alarm

Compatible with:

- RTLA50-S self-adhesive tape scale
- RTLA50 with FASTRACK[™] carrier
- Optional Advanced
 Diagnostic Tool ADTa-100





Resolutions and scale lengths

EVOLUTE with FANUC serial comms is available with 50 nm, 100 nm, and 500 nm resolution options.

The maximum reading speed is 100 m/s.

The maximum scale length is as described in the scale specifications below: i.e., it is not limited by absolute word length. Contact your local Renishaw representative for details of other serial protocols.

Scale specifications

For more detailed scale information refer to relevant scale data sheet.

| Description | RTLA50-S | Self-adhesive hardened stainless steel tape scale for high-performance motion control systems requiring easiest installation Lengths up to 10.02 m |
|----------------------------|-------------------------|---|
| | RTLA50/ <i>FASTRACK</i> | Carrier-mounted hardened stainless steel tape scale for high performance motion control systems requiring easier and faster scale installation and field replacement. |
| | | RTLA50 lengths up to 10.02 m |
| | | FASTRACK lengths up to 25 m |
| Accuracy (at 20 °C) | | ±10 μm/m |
| Coefficient of thermal exp | pansion (at 20 °C) | 10.1 ±0.2 μm/m/°C |
| | | |

General specifications

| Power supply | 5 V ±10% | 1.25 W maximum (250 mA @ 5V) |
|--------------------------------------|---------------|--|
| | | NOTE: Current consumption figures refer to terminated EVOLUTE systems. EVOLUTE encoder systems must be powered from a 5 Vdc supply complying with the requirements for SELV of standard IEC 60950-1 |
| | Ripple | 200 mVpp maximum @ frequency up to 500 kHz |
| Temperature | Storage | –20 °C to +80 °C |
| | Operating | 0 °C to +80 °C |
| Humidity | | 95% relative humidity (non-condensing) to IEC 60068-2-78 |
| Sealing | | IP64 |
| Acceleration (readhead) | Operating | 500 m/s², 3 axes |
| Shock (readhead) | Non-operating | 1000 m/s², 6 ms, ½ sine, 3 axes |
| Maximum acceleration | | 2000 m/s ² |
| of scale with respect to readhead | | NOTE: This is the worst case figure that is correct for the slowest communications clock rates. For faster clock rates, the maximum acceleration of scale with respect to the readhead can be higher. For more details, contact your local Renishaw representative. |
| Vibration | Operating | 300 m/s², 55 Hz to 2000 Hz, 3 axes |
| Mass | Readhead | 18 g |
| | Cable | 32 g/m |
| Readhead cable | | 7 core, tinned and annealed copper, 28 AWG |
| | | Single-shielded, outside diameter 4.7 ±0.2 mm |
| | | Flex life > 40×10^6 cycles at 20 mm bend radius |
| | | UL recognised component 🔊 |
| | | |



Optional Advanced Diagnostic Tool ADTa-100



The EVOLUTE encoder system is compatible with the Advanced Diagnostic Tool ADTa-100* and ADT View software, which acquire detailed real-time data from the readhead to allow easy set-up, optimisation and in-field fault finding.

The intuitive software interface provides:

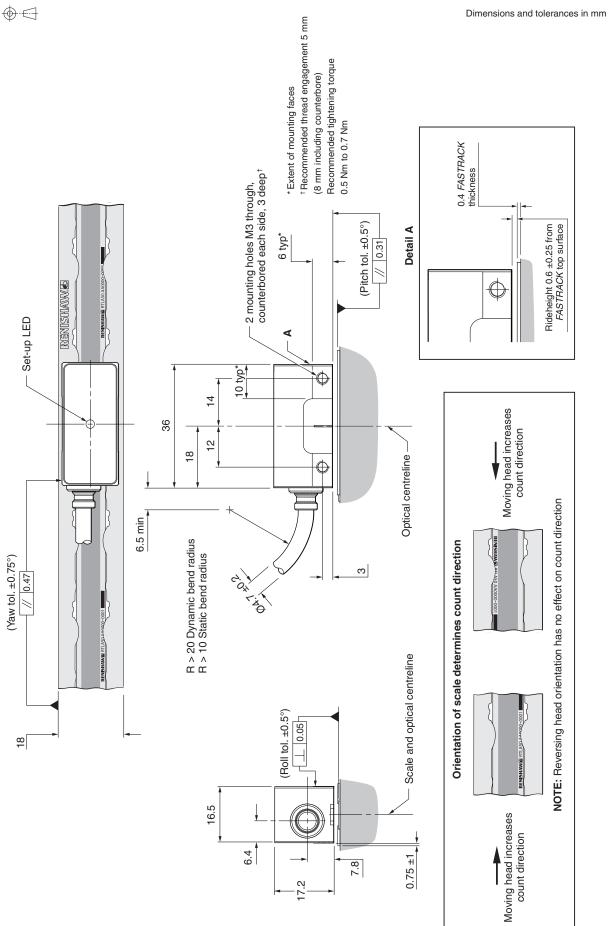
- Digital readout of encoder position and signal strength
- Graph of signal strength over the entire axis travel
- Ability to set a new zero position for the encoder system
- System configuration information

*ADTa-100 compatible readheads are marked with the symbol ADT



EVOLUTE installation drawing (RTLA50 and FASTRACK)

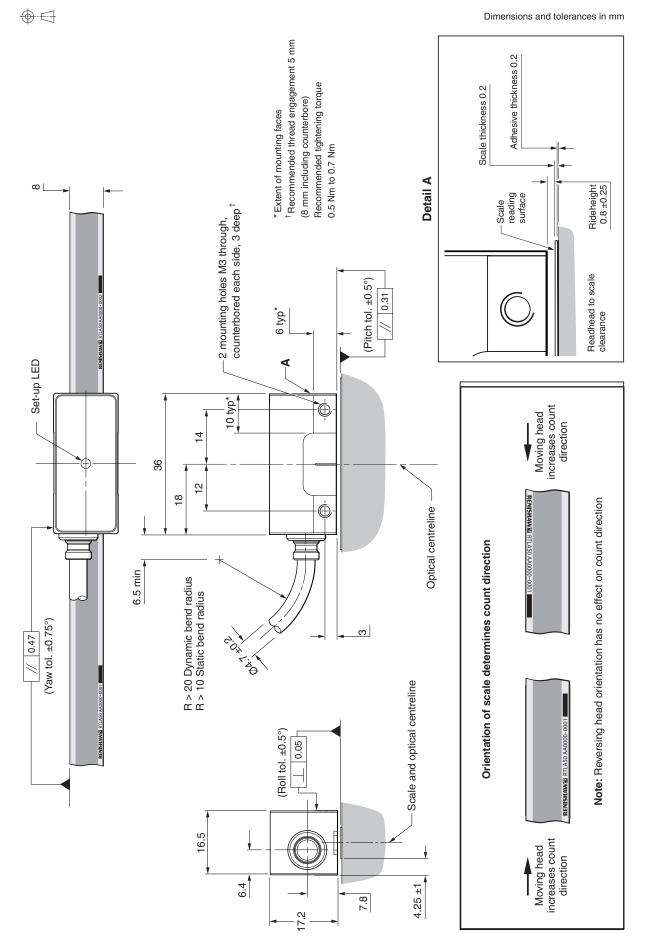
For further details, including side-exit version, refer to EVOLUTE RTLA50/FASTRACK installation guide (M-6183-9040)





EVOLUTE installation drawing (RTLA50-S)

For further details, including side-exit version, refer to EVOLUTE RTLA50-S installation guide (M-6183-9046)



Renishaw plc New Mills, Wotton-under-Edge, Gloucestershire GL12 8JR United Kingdom

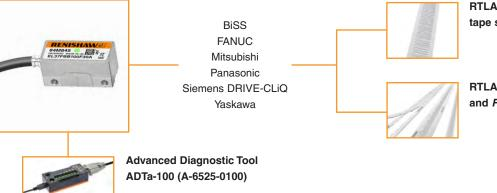
T +44 (0)1453 524524 F +44 (0)1453 524901 E uk@renishaw.com www.renishaw.com



| EVOLUTE linear nomenclature | FI | 37F | RF | 1 05 | 30 A | |
|--|----|-----|----|------|------|---|
| | ŤŤ | 5/1 | | , 03 | | - |
| Series E - EVOLUTE | - | | | | | |
| Scale form L - Linear | | | | | | |
| Protocol 37F - FANUC 37 bit | | | | | | |
| Mechanical option B - Standard IP64 R - Side cable outlet IP64 | | | | | | |
| Gain option B - RTLA50/RTLA50-S | | | | | | |
| Resolution | | | | | | |
| 050 - 50 nm | | | | | | |
| 100 - 100 nm | | | | | | |
| 500 - 500 nm | | | | | | |
| Scale code option | | | | | | |
| F - RTLA50/RTLA50-S | | | | | | |
| Cable length | | | | | | |
| 05 - 0.5 m | | | | | | |
| 10 - 1.0 m | | | | | | |
| 15 - 1.5 m | | | | | | |
| 30 - 3.0 m | | | | | | |
| Termination | | | | | | |
| A - 9-way D-type connector | | | | | | |

For scale nomenclature see RTLA50 absolute linear encoder scale system for EVOLUTE™ data sheet (Renishaw part no. L-9517-9628).

EVOLUTE compatible products



RTLA50-S self-adhesive tape scale

RTLA50 tape scale and FASTRACK carrier

For more information about ADTa-100 and the scale refer to the relevant data sheets and installation guides which can be downloaded from www.renishaw.com/evolutedownloads

For worldwide contact details, visit www.renishaw.com/contact

© 2020-2021 Renishaw plc. All rights reserved. RENISHAW[®] and the probe symbol are registered trade marks of Renishaw plc. Renishaw product names, designations and the mark 'apply innovation' are trade marks of Renishaw plc or its subsidiaries. Other brand, product or company names are trade marks of their respective owners.

WHILE CONSIDERABLE EFFORT WAS MADE TO VERIFY THE ACCURACY OF THIS DOCUMENT AT PUBLICATION, ALL WARRANTIES, CONDITIONS, REPRESENTATIONS AND LIABILITY, HOWSOEVER ARISING, ARE EXCLUDED TO THE EXTENT PERMITTED BY LAW. RENISHAW RESERVES THE RIGHT TO MAKE CHANGES TO THIS DOCUMENT AND TO THE COUPEMENT, AND/OR SOFTWARE AND THE SPECIFICATION DESCRIBED HEREIN WITHOUT OBLIGATION TO PROVIDE NOTICE OF SUCH CHANGES.



Part no.: L-9517-9797-01-B Issued: 02.21



EVOLUTE[™] absolute optical encoder with Siemens DRIVE-CLiQ serial communications



Incorporating industry-proven technology from the RESOLUTE[™] encoder series, EVOLUTE[™] is a true absolute 50 µm scale period optical encoder with wide installation tolerances and high immunity to dirt.

Using a scale period of 50 μ m gives the EVOLUTE encoder system a generous 500 μ m rideheight tolerance and its single-track optics are optimised for contamination resistance. Data redundancy encoded into the robust scale minimises the risk of positional error while sophisticated error checking mechanisms ensure an error flag is always asserted when the position cannot be determined.

The EVOLUTE system provides absolute position with 50 nm resolution. Advanced optical design and high-speed signal processing mean sub-divisional error (SDE) is as low as ± 150 nm with noise (jitter) below 10 nm RMS.

EVOLUTE encoders are mechanically identical to RESOLUTE encoders and are supplied with RTLA50 scale that can be used, either in its self-adhesive form, RTLA50-S, or in the *FASTRACK*^T scale carrier system.

- True absolute non-contact optical encoder system: no batteries required
- Wide set-up tolerances for quick and easy installation
- Integral set-up LED enables easy installation and provides diagnostics at a glance
- Enhanced immunity to dirt, scratches and light oils
- 50 nm resolution
- 100 m/s maximum speed for all resolutions
- ±150 nm sub-divisional error for smooth velocity control
- Less than 10 nm RMS jitter for improved positional stability
- Built-in separate position-checking algorithm provides inherent safety
- Readhead is reversible for flexible mounting. Scale orientation defines count direction only
- Scale lengths up to 10.02 m
- Operates up to 80 °C
- Integral over-temperature
 alarm

Compatible with:

- RTLA50-S self-adhesive tape scale
- RTLA50 with
 FASTRACKcarrier
- Optional Advanced
 Diagnostic Tool ADTa-100



Resolutions and scale lengths

EVOLUTE with Siemens DRIVE-CLiQ serial comms is available with 50 nm resolution option.

The maximum reading speed is 100 m/s.

The maximum scale length is as described in the scale specifications below: i.e., it is not limited by absolute word length. Contact your local Renishaw representative for details of other serial protocols.

Scale specifications

For more detailed scale information refer to the relevant scale data sheet.

| Description | RTLA50-S | Self-adhesive hardened stainless steel tape scale for high-performance motion control systems requiring easiest installation. Lengths up to 10.02 m |
|----------------------------------|-----------------|---|
| | RTLA50/FASTRACK | Carrier-mounted hardened stainless steel tape scale for high-performance motion control systems requiring easier and faster scale installation and field replacement. |
| | | RTLA50 lengths up to 10.02 m FASTRACK lengths up to 25 m |
| | | |
| Accuracy (at 20 °C) | | ±10 μm/m |
| Coefficient of thermal expansion | (at 20 °C) | 10.1 ±0.2 μm/m/°C |

General specifications

| actic | ial specifications | 5 | | | | | | |
|--|-----------------------|----------------|--|--|--|--|--|--|
| Power s | upply | 24 V | 3.05 W maximum (encoder: 1.25 W + interface: 1.8 W) | | | | | |
| | | | 24 Vdc power is provided by the DRIVE-CLiQ network | | | | | |
| | | | NOTE: The Renishaw DRIVE-CLiQ interface must be powered from a 24 Vdc supply complying with the requirements for SELV of standard IEC 60950-1. | | | | | |
| | | Ripple | 200 mVpp maximum @ frequency up to 500 kHz maximum | | | | | |
| Tempera | ature (system) | Storage | –20 °C to +70 °C | | | | | |
| | (readhead) | Operating | 0 °C to +80 °C | | | | | |
| | (interface) | Operating | 0 °C to +55 °C | | | | | |
| Humidity | y (system) | | 95% relative humidity (non-condensing) to IEC 60068-2-78 | | | | | |
| Sealing | (readhead) | | IP64 | | | | | |
| | (interface) | | IP67 | | | | | |
| Accelera | ation | Operating | 500 m/s², 3 axes | | | | | |
| Shock (r | readhead/interface) | Non-operating | 500 m/s², 11 ms, ½ sine, 3 axes | | | | | |
| Maximum acceleration of scale with respect to readhead | | | 2000 m/s ² | | | | | |
| | | | NOTE: This is the worst case figure that is correct for the slowest communications request rates. For faster request rates, the maximum acceleration of scale with respect to the readhead can be higher. For more details, contact your local Renishaw representative. | | | | | |
| Vibratio | n (readhead) | Operating | 300 m/s², 55 Hz to 2000 Hz, 3 axes | | | | | |
| | (interface) | Operating | 100 m/s², 55 Hz to 2000 Hz, 3 axes | | | | | |
| Mass | | Readhead | 18 g | | | | | |
| | | Interface | 218 g | | | | | |
| | | Readhead cable | 32 g/m | | | | | |
| Cable (re | eadhead to interface) | | 7 core, tinned and annealed copper, 28 AWG | | | | | |
| | | | Single-shielded, outside diameter 4.7 ±0.2 mm | | | | | |
| | | | Flex life > 40×10^6 cycles at 20 mm bend radius | | | | | |
| | | | 10 m maximum length (refer to Siemens DRIVE-CLiQ specifications for maximum cable length from interface to controller) | | | | | |
| | | | UL recognised component 🔊 | | | | | |
| | | | | | | | | |



Optional Advanced Diagnostic Tool ADTa-100



The EVOLUTE encoder system is compatible with the Advanced Diagnostic Tool ADTa-100* and ADT View software, which acquire detailed real-time data from the readhead to allow easy set-up, optimisation and in-field fault finding.

The intuitive software interface provides:

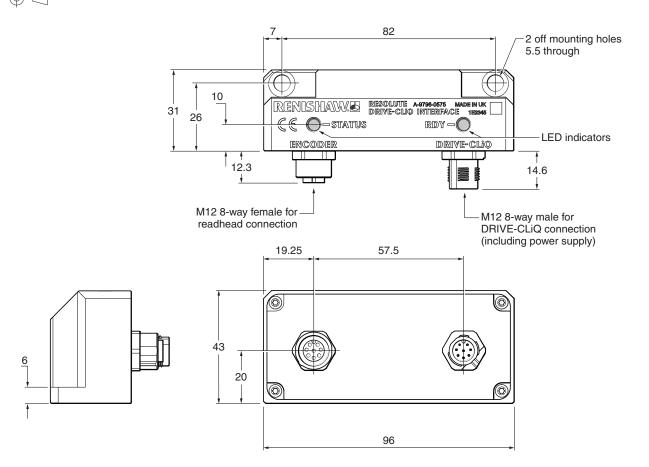
- Digital readout of encoder position and signal strength
- Graph of signal strength over the entire axis travel
- Ability to set a new zero position for the encoder system
- System configuration information

*ADTa-100 compatible readheads are marked with the symbol AUT

Siemens DRIVE-CLiQ interface (A-9796-0575)

DRIVE-CLiQ interface installation drawing

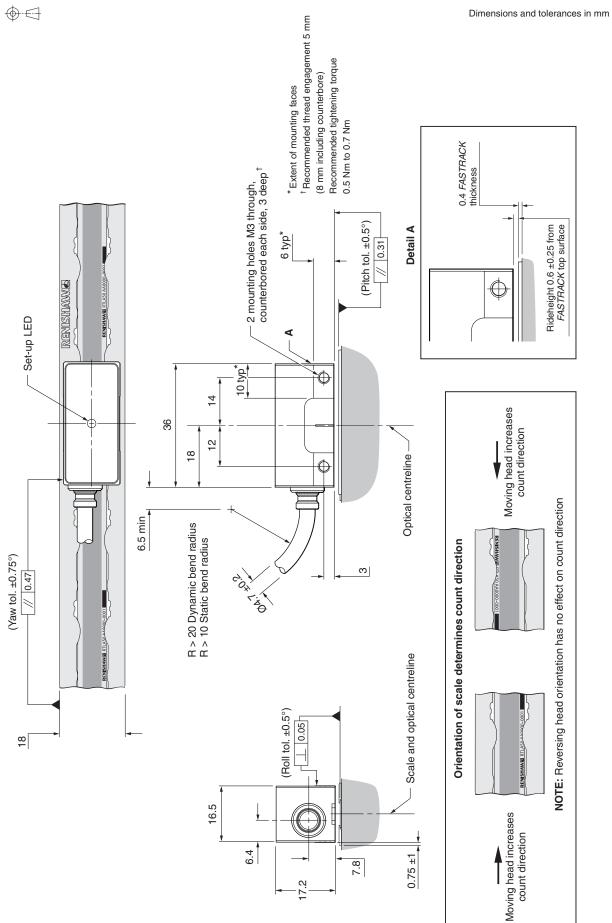
Dimensions and tolerances in mm





EVOLUTE installation drawing (RTLA50 and FASTRACK)

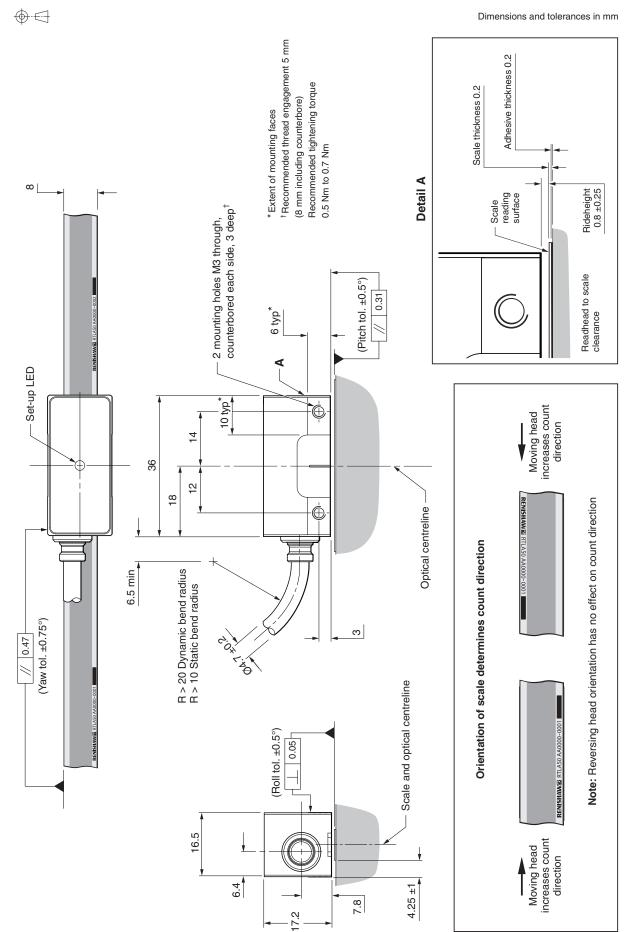
For further details, including side-exit version, refer to EVOLUTE RTLA50/FASTRACK installation guide (M-6183-9040)





EVOLUTE installation drawing (RTLA50-S)

For further details, including side-exit version, refer to EVOLUTE RTLA50-S installation guide (M-6183-9046)



Renishaw plc

New Mills, Wotton-under-Edge, Gloucestershire GL12 8JR United Kingdom

T +44 (0)1453 524524 +44 (0)1453 524901 F. E uk@renishaw.com www.renishaw.com

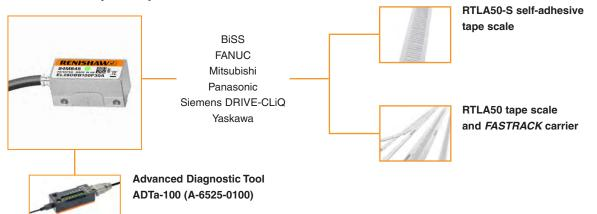


| EVOLUTE linear nomenclature | EL | . 2 | 8D | BE | 05 | 50 F | = 30 |) S | |
|--|----|-----|----|----|----|------|------|-----|--|
| Series E - EVOLUTE Scale form | | | | | | | | | |
| L - Linear Protocol 28D - Siemens DRIVE-CLiQ 28 bit | | | | | | | | | |
| Mechanical option B - Standard IP64 R - Side cable outlet IP64 | | | | | | | | | |
| Gain option B - RTLA50/RTLA50-S | | | | | | | | | |
| Resolution 050 - 50 nm | | | | | | | | | |
| Scale code option F - RTLA50/RTLA50-S | | | | | | | | | |
| Cable length 05 - 0.5 m 10 - 1.0 m 15 - 1.5 m 30 - 3.0 m | | | | | | | | | |
| S - M12 (sealed) connector | | | | | | | | | |

S - M12 (sealed) connector

For scale nomenclature see RTLA50 absolute linear encoder scale system for EVOLUTE™ data sheet (Renishaw part no. L-9517-9628).

EVOLUTE compatible products



For more information about ADTa-100 and the scale refer to the relevant data sheets and installation guides which can be downloaded from www.renishaw.com/evolutedownloads

For worldwide contact details, visit www.renishaw.com/contact

© 2020-2021 Renishaw plc. All rights reserved. RENISHAW® and the probe symbol are registered trade marks of Renishaw plc. Renishaw product names, designations and the mark 'apply innovation' are trade marks of Renishaw plc or its subsidiaries. BiSS® is a registered trade mark of iC-Haus GmbH.

Other brand, product or company names are trade marks of their respective owners.

WHILE CONSIDERABLE EFFORT WAS MADE TO VERIFY THE ACCURACY OF THIS DOCUMENT AT PUBLICATION, ALL WARRANTIES, CONDITIONS, REPRESENTATIONS AND LIABILITY, HOWSOEVER ARISING, ARE EXCLUDED TO THE EXTENT PERMITTED BY LAW. RENISHAW RESERVES THE RIGHT TO MAKE CHANGES TO THIS DOCUMENT AND TO THE EQUIPMENT, AND/OR SOFTWARE AND THE SPECIFICATION DESCRIBED HEREIN WITHOUT OBLIGATION TO PROVIDE NOTICE OF SUCH CHANGES.



Renishaw plc. Registered in England and Wales. Company no: 1106260. Registered office: New Mills, Wotton-under-Edge, Gloucestershire, GL12 8JR, UK.



RTLA50 absolute linear encoder scale system for EVOLUTE[™]

The range of RTLA50 absolute linear encoder scales from Renishaw give ±10 µm/m accuracy in the form of a rugged and easy-to-handle stainless-steel tape. RTLA50 scales can either be stuck to the substrate using their self-adhesive backing or mounted in the revolutionary *FASTRACK*[™] track system to offer total design flexibility. When combined with Renishaw's EVOLUTE readhead, the RTLA50 scales offer high accuracy and an independent expansion coefficient with resolutions down to 50 nm. The generous rideheight and installation tolerances, impressive dirt immunity and ease of assembly make this encoder ideally suited to a wide variety of applications.

RTLA50 can be used with *FASTRACK* carrier, Renishaw's cut-to-length track based mounting system, making it ideal for large machines that need to be sectioned for transportation. In this case the scale is held securely in place by two low-profile yet rugged guide rails and restrained at a single point to allow independent expansion with extremely low hysteresis, even over wide temperature ranges. If damaged, the scale can be slid out of the guide rails and quickly replaced, even where access is limited, thus reducing machine downtime.

When *FASTRACK* carrier is not used, an adhesive-backed version, RTLA50-S, can be laid directly onto the substrate using a patented application tool in a quick, simple and inexpensive process. Metrology is ensured by using the supplied clamp at a single point to lock the scale to the substrate.

RTLA50-S and RTLA50 with *FASTRACK* carrier are suitable for any application where thermal expansion of the scale must be independent of the machine structure, including FPD manufacturing and inspection machines, PV manufacturing, linear motors with aluminium substrates, large CMMs, axes that are exposed to potential damage, and any other machines that require the scale to be installed/removed for transit.

- Flexible and easy-to-handle scale for use with EVOLUTE absolute readhead
- Stainless-steel tape scale accurate to ±10 μm/m.
 Further improvement possible with error compensation
- Independent RTLA50 scale expands at its own thermal coefficient (10.1 ±0.2 µm/m/°C @ 20 °C)
- Repeatable metrology: scale can be locked to the substrate at a single datum point anywhere along the axis
- · High solvent immunity
- Scale lengths up to 10.02 m
- Quick installation. Use FASTRACK carrier for easy scale replacement
- FASTRACK carrier: sectional form is ideal for large machines and subassemblies
- FASTRACK guide rails are pre-aligned on reels for cut-to-suit flexibility



System features

RTLA50 and RTLA50-S scale

- ±10 µm/m accuracy at 20 °C, including slope and linearity. Further improvement possible with error correction
- Hardened stainless steel construction is rugged and reliable, with high scratch and solvent resistance
- Independent expansion coefficient (10.1±0.2 μm/m/°C @ 20°C)
- Very low hysteresis: sub-micron on a centre clamped 2 m axis over the entire operating temperature range
- Scale can be cut to length using a guillotine for easy customisation
- Track mounted using the revolutionary FASTRACK or self-adhesive mounted (RTLA50-S)

Error plot 12 10 8 6 4 Error (µm) 0 -2 2 Ę φ_‡ -6 -8 -10 -12 100 200 300 400 500 600 700 800 900 1000 0

Example accuracy test result of 1000 mm length of RTLA50 scale

Compatible with EVOLUTE readheads

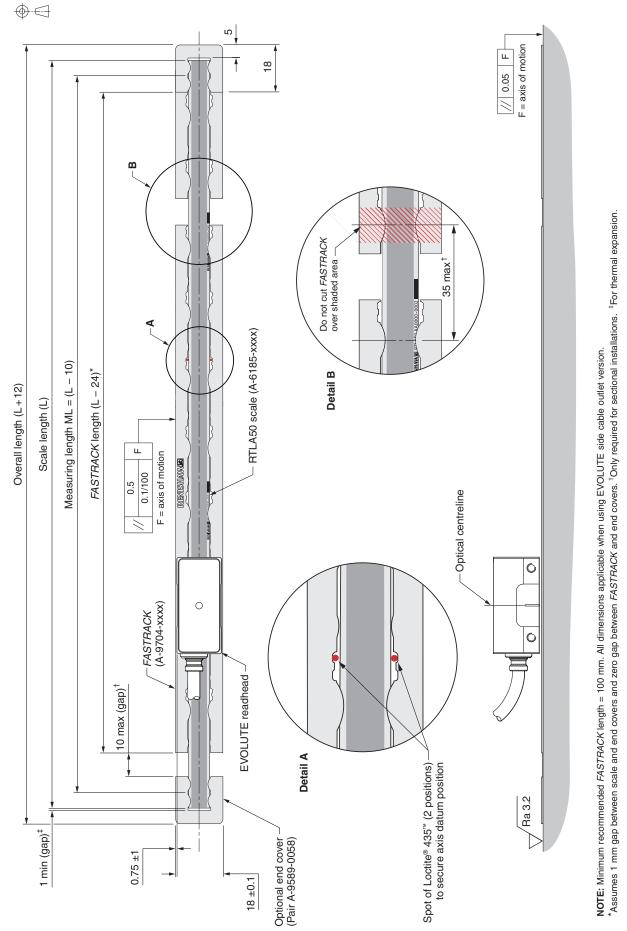
- True absolute optical encoder: absolute position is determined immediately at switch-on, eliminating reference returns
- Unique single track nominal 50 µm pitch optical scale combines absolute position and incremental phase information into one code resulting in wide yaw tolerance
- Resolutions to 50 nm
- Low sub-divisional error (SDE ±150 nm) and low jitter (10 nm RMS) for smooth velocity control and rock-solid positional stability
- 100 m/s maximum speed for all resolutions
- Wide set-up tolerances: ±250 µm rideheight, ±0.75° yaw, ±0.5° pitch and roll



Installation drawing: RTLA50 in FASTRACK carrier

For further details, refer to EVOLUTE RTLA50/FASTRACK installation guide (M-6183-9040)

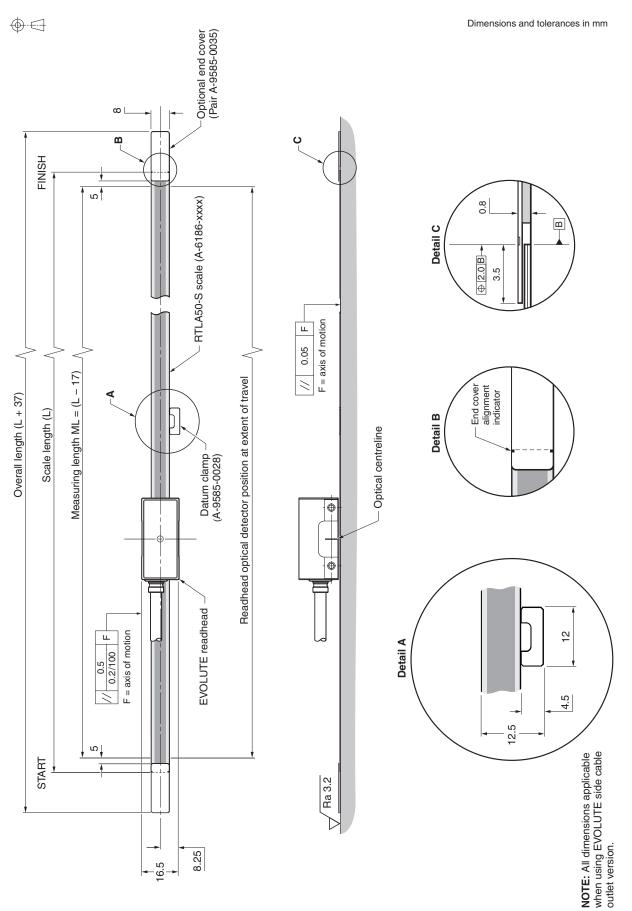






Installation drawing: RTLA50-S (with adhesive datum clamp)

For further details, refer to EVOLUTE RTLA50-S installation guide (M-6183-9046)





RTLA50-S, RTLA50 and FASTRACK specifications

| | | - |
|------------------------------------|---------------|--|
| Description | RTLA50-S | Self-adhesive absolute high-accuracy hardened and tempered martensitic stainless steel for use with EVOLUTE readheads. |
| | RTLA50 | Absolute high-accuracy hardened and tempered martensitic stainless-steel scale for use with <i>FASTRACK</i> and EVOLUTE readheads. |
| | FASTRACK | Hardened and tempered stainless-steel guide rails with removable alignment strip and self-adhesive backing tape for easy installation. |
| Form (H × W) | RTLA50-S | 0.4 mm × 8 mm (including adhesive) |
| | FASTRACK | 0.4 mm \times 18 mm (including adhesive) |
| Scale accuracy (at 20 °C) | | ±10 μm/m |
| Scale thermal expansion (at 20 °C) | | 10.1 ±0.2 μm/m/°C |
| Temperature (system) | Storage | –20 °C to +80 °C |
| | Operating | 0 °C to +80 °C |
| Humidity (system) | | 95% maximum relative humidity (non-condensing) to IEC 60068-2-78 |
| Shock (system) | Non-operating | 1000 m/s², 6 ms, ½ sine, 3 axes |
| Vibration (system) | Operating | 100 m/s² max @ 55 to 2000 Hz, 3 axes |
| Mass | RTLA50-S | 12.9 g/m |
| | RTLA50 | 12.2 g/m |
| | FASTRACK | 24 g/m |
| Minimum recommended length | FASTRACK | 100 mm (including end covers) |
| Maximum supplied length | RTLA50-S | 10.02 m |
| | RTLA50 | 10.02 m |
| | FASTRACK | 25 m |
| | | |

Resolution and scale lengths

EVOLUTE is available with a variety of resolutions and scale lengths to meet the needs of a wide range of applications. The choice of resolution depends on the serial protocol being used. Refer to the relevant EVOLUTE data sheet for more information.

For further information on installation and mounting options, refer to the EVOLUTE linear installation guides (M-6183-9046 or M-6183-9040), which are available from your local Renishaw representative or can be downloaded from www.renishaw.com/encoderinstallationguides



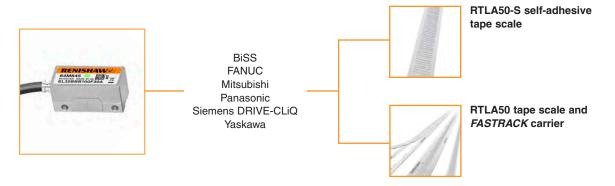
RTLA50-S, RTLA50 and FASTRACK part numbers

| Part type | Length | Available in increments of: | Part number (where xxxx is the length in cm) |
|------------------------|------------------------------------|--------------------------------|--|
| RTLA50-S | 20 mm to 10.02 m | 10 mm | A-6186-xxxx |
| RTLA50 | 20 mm to 10.02 m | 10 mm | A-6185-xxxx |
| FASTRACK | 100 mm to 25 m | 25 mm | A-9704-xxxx |
| *NOTE: Part number | ers for FASTRACK lengths ending ir | n 25 mm are: A-97 | 04-xxx3 |
| Part numbe | ers for FASTRACK lengths ending ir | n 75 mm are: A-97 | 04-xxx8 |
| | | | |
| Accessories | | | |
| Datum clamp | | | |
| Adhesive datum clam | ip (RTLA50-S only) | A-9585-0028 | |
| Adhesive for clamp (L | , 0 | P-AD03-0012 | |
| 18 gauge dispensing | tip | P-TL50-0209 | |
| Bolted datum clamp (| FASTRACK only) | A-9589-0096 | |
| Setting shim | | | |
| | A50 0.6 mm setting shim (red) | M-9589-0090 | |
| RTLA50-S 0.8 mm se | etting shim (blue) | M-9517-0122 | |
| Separator kit (FAST | RACK only) | | |
| Centre section remov | al tool | A-9589-0066 | |
| End cover | | | |
| , | th FASTRACK carrier) | A-9589-0058 | |
| End cover kit (for use | with RTLA50-S only) | A-9585-0035 | |
| Scale/carrier cutting | ı jig | | |
| | | | |

A-9589-0071

Guillotine kit

EVOLUTE compatible products



For worldwide contact details, visit www.renishaw.com/contact

RENISHAW HAS MADE CONSIDERABLE EFFORTS TO ENSURE THE CONTENT OF THIS DOCUMENT IS CORRECT AT THE DATE OF PUBLICATION BUT MAKES NO WARRANTIES OR REPRESENTATIONS REGARDING THE CONTENT. RENISHAW EXCLUDES LIABILITY, HOWSOEVER ARISING, FOR ANY INACCURACIES IN THIS DOCUMENT.

© 2015-2020 Renishaw plc. All rights reserved. Renishaw reserves the right to change specifications without notice. **RENISHAW** and the probe symbol used in the RENISHAW logo are registered trade marks of Renishaw plc in the United Kingdom and other countries. **apply innovation** and names and designations of other Renishaw products and technologies are trade marks of Renishaw plc or its arbitration. subsidiaries

Locities is a registered trade mark of the Henkel Corporation. BiSS® is a registered trade mark of iC-Haus GmbH. All other brand names and product names used in this document are trade names, trade marks or registered trade marks of their respective owners.



Part no.: L-9517-9628-03-A Issued: 02.2020



Advanced Diagnostic Tool ADTa-100



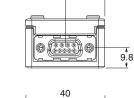
The ADTa-100 (A-6525-0100) is a set-up tool and diagnostic accessory specifically designed to be used with Renishaw absolute encoder products. It also allows for writing a new zero position.*

It can be used in a stand-alone mode or in conjunction with a PC[‡] running the ADT View software.

*Write zero command is available only for BiSS C, Yaskawa and Panasonic protocols.

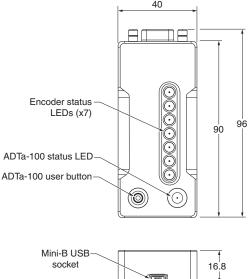
[‡]Supported Windows® operating systems (x86 or x64): 7 SP1, 8.1, 10.

| Function | Signal | | Encoder input pins |
|----------------|--------|---|-----------------------|
| Power | 5 V | | 4, 5 |
| | 0 V | | 8, 9 |
| Serial | REQ/SD | + | 2 |
| communications | | - | 3 |
| Shield (case) | Outer | | Cable screen |
| Not connected | - | | 1, 6, 7 |



20

20





M6 accessory mounting thread - maximum permissible screw protrusion into body 10 mm Renishaw plc

New Mills, Wotton-under-Edge, Gloucestershire GL12 8JR United Kingdom

T +44 (0)1453 524524 F +44 (0)1453 524901 E uk@renishaw.com www.renishaw.com



General specifications

| Power supply | 5V ±10% | Typically < 340 mA (ADTa-100 and readhead) |
|----------------|---------------------------|---|
| | | Power from a 5 Vdc supply complying with the requirements for SELV of standard IEC 60950-1 or via PC's USB port |
| | Typical power consumption | < 1.25 W |
| | Ripple | 200 mVpp maximum @ frequency up to 500 kHz |
| Temperature | Storage | –20 °C to +70 °C |
| | Operating | 0 °C to +55 °C |
| Humidity | | 95% relative humidity (non-condensing) to IEC 60068-2-78 |
| Sealing | | IP20 |
| Shock | Operating | 500 m/s², 11 ms, ½ sine, 3 axes |
| Vibration | Operating | 40 m/s² max @ 55 Hz to 2000 Hz |
| Mass | | 155 g |
| EMC compliance | | IEC 61326-1 |
| | | |

For available adapter cables with alternative readhead terminations contact your local Renishaw representative. Using the recommended USB cable (A-9572-0098) the ADTa-100 can be connected direct to a PC.



For worldwide contact details, visit www.renishaw.com/contact

RENISHAW HAS MADE CONSIDERABLE EFFORTS TO ENSURE THE CONTENT OF THIS DOCUMENT IS CORRECT AT THE DATE OF PUBLICATION BUT MAKES NO WARRANTIES OR REPRESENTATIONS REGARDING THE CONTENT. RENISHAW EXCLUDES LIABILITY, HOWSOEVER ARISING, FOR ANY INACCURACIES IN THIS DOCUMENT.

© 2019-2020 Renishaw plc. All rights reserved.

Bis2020 Heinshaw pic. All rights reserved. Reinshaw reserves the right to change specifications without notice. RENISHAW and the probe symbol used in the RENISHAW logo are registered trade marks of Renishaw pic in the United Kingdom and other countries. apply innovation and names and designations of other Renishaw products and technologies are trade marks of Renishaw pic or its subsidiaries. BiSS® is a registered trademark of iC-Haus GmbH. All other brand names and product names used in this document are trade names, trade marks or registered trade marks of their respective owners.



Part no.: L-9517-9834-01-D Issued: 03 2020